

MONTHLY MEMBERSHIP PROGRESS REPORT

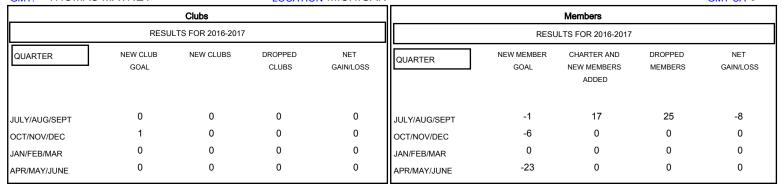
District 11 E1

Results as of: 8/31/2016

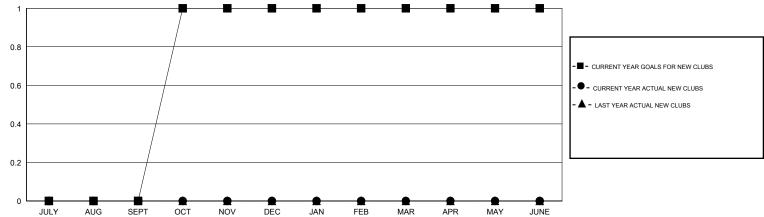


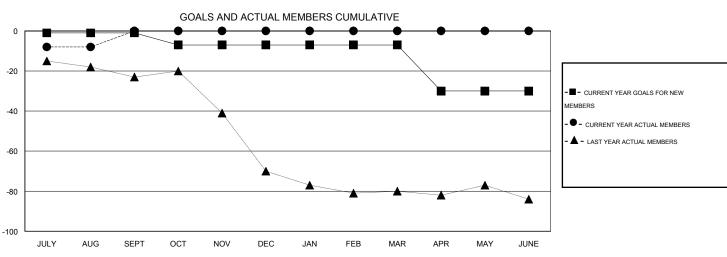
THOMAS MATNEY **LOCATION MICHIGAN**

| _ | | _ | _ | | 1 |
|---|----|---|----|---|-----|
| G | NΛ | | ∩. | Δ | - 1 |









| DROPPED CLUBS: 0 DROPPED MEMBERS | | 10 CLUBS OF 43 ADDED 1 OR MORE NEW MEMBERS | GENDER DISTRIBL MALE FEMALE | 776 (69.41%) | |
|-------------------------------------|--------------------|---|--|--------------|-------------------|
| DECEASED CLUB CANCELLED OTHER TOTAL | 4 0 21 25 | CLICK HERE FOR HEALTH ASSESSMENT DATA | FAMILY UNIT MEMBERS HEAD OF HOUSEHOLD NON-HEAD OF HOUSEHOL | .D | 275 135 140 |